

# D5062 I.S. SIL2 Vibration Transducer Interface

The Vibration Transducer Interface D5062S is a high integrity analog input interface suitable for applications requiring SIL 2 level in safety related systems for high risk industries. It provides a fully floating dc supply for energizing vibration transducers, accelerometers or 2-3 wires sensors located in Hazardous Area, and repeats the sensor input voltage in a totally isolated circuit located in Safe Area to drive vibration monitors or analyzers for rotating machinery control and supervision purposes.

# **FEATURES**

### • SIL 2 / SC 3

- Input from Zone 0/Div. 1
- Installation in Zone 2/Div. 2
- 0 to -20 V Input/Output Signal
- Wide band signal transfer
- Input and Output short circuit proof
- In-field programmability by DIP Switch
- High Accuracy
- Three port isolation, Input/Output/Supply

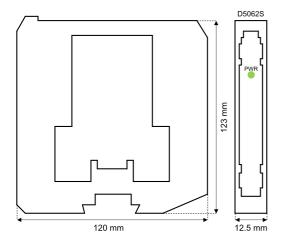
# **ORDERING INFORMATION**

Ordering codes D5062S: 1 channel

Accessories

Bus Connector JDFT049, Bus Mounting Kit OPT5096.

# **OVERALL DIMENSIONS**



# **TECHNICAL DATA**

Supply 24 Vdc nom (18 to 30 Vdc), reverse polarity protected. Current consumption: 90 mA @ 24 Vdc with 20 mA transducer consumption and 2 mA output load, typical. Power dissipation: 2.0 W @ 24 Vdc with 20 mA transducer consumption

# and 2 mA output load, typical.

Input 0 V to -20 V (10 kΩ impedance at terminals 7-8 or 8-9). 3 wires sensor supply voltage: more than -22 V @ 0 mA supply, more than -17 V @ 15 mA supply (current limited @  $\approx$  23 mA). 2 wires sensor supply voltage: more than -17 V with constant current supply

2 wires sensor supply current: selectable @ 4 mA, 6 mA or 10 mA via internal DIP-Switch.

Output 0 to -20 V on 10 kΩ load, with 10 Ω output resistance. Response time: ≤ 10 µs (10 to 90 % step change). Frequency response: DC to 20 kHz within 1 dB maximum.

### Performance

Ref. Conditions: 24 V supply, 10 kΩ load, 23 ± 1 °C ambient temperature. Calibration accuracy:  $\leq \pm 0.1$  % FSR. Linearity accuracy: ≤ ± 0.05 % FSR.

**Temp. influence:**  $\leq \pm 0.005$  % on zero/span for a 1 °C change.

### Isolation

I.S. In/Out 1.5 kV; I.S. In/Supply 1.5 kV; Out/Supply 500 V.

### **Environmental conditions**

Operating temperature: temperature limits -40 to +70 °C. Storage temperature: temperature limits -45 to +80 °C.

### Safety description

Associated apparatus and non-sparking electrical equipment. Uo = 27 V, Io = 90 mA, Po = 576 mW at terminals 7-8-9-10. Ui = 30 V, Ci = 0 nF, Li = 0 nH at terminals 7-8-9. Um = 250 Vrms or Vdc, -40 °C ≤ Ta ≤ 70 °C.

### Mounting

DIN-Rail 35 mm, with or without Power Bus or on custom Term. Board. Weight: about 125 g.

Connection: by polarized plug-in disconnect screw terminal blocks to accomodate terminations up to 2.5 mm<sup>2</sup> (13 AWG).

Dimensions: Width 12.5 mm, Depth 123 mm, Height 120 mm.

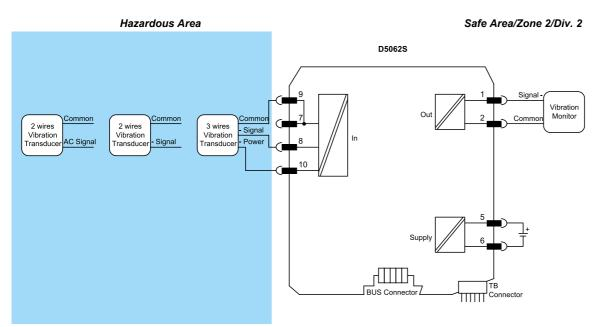


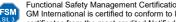
Functional Safety Management Certification: GM International is certified to conform to IEC61508:2010 part 1 clauses 5-6 for safety related systems up to and included SIL3. In addition, GM International products have been granted I.S certificates from the most credited Notified Bodies in the world.

Data specified in this document are merely descriptive of the products and should be integrated with relevant technical specifications. Our products are in constant development and the information presented herein refers to the time of document issue. No statements concerning a certain condition or suitability for a certain application can be derived from our information. The information given does not release the user from the obligation of own judgment and verification. Terms & Conditions can be found at our website. For more information refer to istruction manual. DTS0428-15 Page 1/2 © G.M. International s.r.l.

# **FUNCTION DIAGRAM**

Additional installation diagrams may be found in Instruction Manual.





Functional Safety Management Certification: GM International is certified to conform to IEC61508:2010 part 1 clauses 5-6 for safety related systems up to and included SIL3. In addition, GM International products have been granted I.S. certificates from the most credited Notified Bodies in the world.

Data specified in this document are merely descriptive of the products and should be integrated with relevant technical specifications. Our products are in constant development and the information presented herein refers to the time of document issue. No statements concerning a certain condition or suitability for a certain application can be derived from our information. The information given does not release the user from the obligation of own judgment and verification. Terms & Conditions can be found at our website. For more information refer to istruction manual. DTS0428-15 Page 2/2 © G.M. International s.r.l.